

G9-316-TC / G9-317-TC

G00G9316TC / G00G9317TC

Maxwell®

Shower only Trim Kit / Tub & Shower Trim Kit

SPECIFICATIONS



Features/Benefits

- 1.75gpm (6.6 L/min) Maximum Flow Rate @ 80 psi
- Includes Treysta™ Pressure Balance Ceramic Disc Cartridge
- Requires Treysta™ Rough-In Valve, G00GS500 Series (Horizontal Inputs) or G00GS520 Series (Vertical Inputs)
- Includes Single-Function Viper™ Showerhead, G0049107
- Diverter on Tub Spout (Only for Tub & Shower Trim Kits Products)
- Accommodates Standard, Back-to-Back, and Thin Wall Installations
- 6" Metal Shower Arm



Available Color/Finishes

Standards & Certifications



Chrome

Please see gerber.com or current price list for available finishes.

Finish is defined by additional suffix.



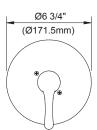




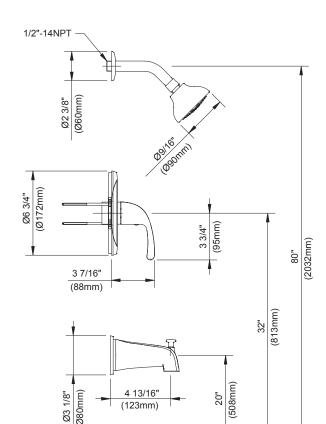
Ø1 9/16"

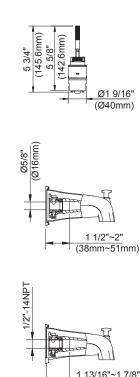
(Ø40mm)











1/2"-14NPT	1 13/16"~1 7/8 (46mm~48mm
	(4011111 40111111)

Name: Location: Contractor: Contact #: