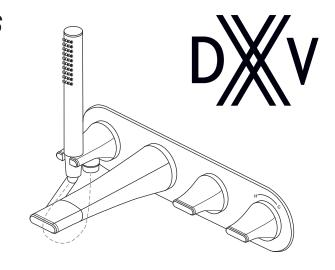
INSTALLATION INSTRUCTIONS

DXV Modulus[™] Wall-Mount Tub Filler

Model D35120981

Thank you for selecting DXV. To ensure that your installation proceeds smoothly, please read these instructions carefully before you begin.

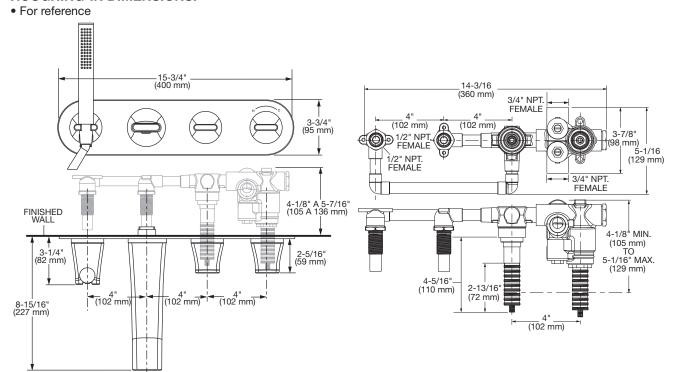


RECOMMENDED TOOLS AND MATERIALS

Most of the procedures require the use of common tools and materials, which are available from hardware and plumbing, supply stores. It is essential that the tools and materials be on hand before work is begun.



ROUGHING-IN DIMENSIONS:



In the United States:

 DXV

One Centennial Avenue Piscataway, New Jersey 08855 Attention: Director of Customer Care

For residents of the United States, warranty information may also be obtained by calling the following toll free number: (800) 227-2734 www.DXV.com

In Canada:

DXV 5900 Avebury Road Mississauga, Ontario L5R 3M3 Canada

Toll Free: 1-800-387-0369 Local: 905-306-1093 Fax: 1-800-395-1498 www.DXV.ca

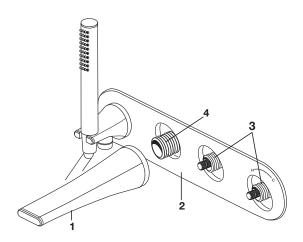
In Mexico:

DXV Via Morelos 330 Col. Santa Clara Coatitla Ecatepec, Estado de México 55540

Toll Free: 01-800-8391200 www.DXV.mx Ш

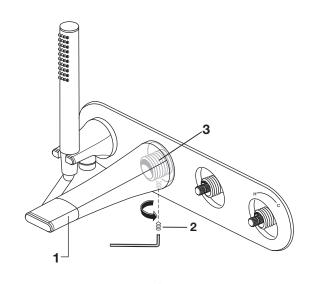
INSTALL SPOUT

- Install ESCUTCHEON (2) onto TUBE (3).
- Thread TUB FILLER SPOUT (1) onto ADAPTER (4) flush against finished wall.



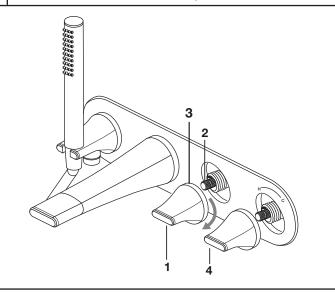
2 SECURE SPOUT

• Align spout and tighten SET SCREW (2) to secure TUB FILLER SPOUT (1) to ADAPTER (3).



3 INSTALL HANDLE

- Push HANDLE (1) onto SPLINE (2).
 NOTE: Check that the cartridge is in neutral position.
- For proper installation thread HANDLE (1) by turning ESCUTCHEON (3) clockwise.
- Install HANDLE (4) the same way.
 NOTE: Check that the cartridge is in neutral position.

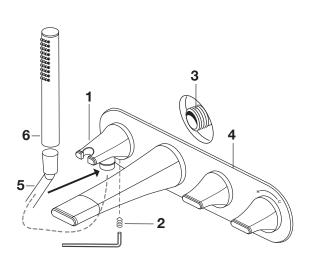


4 INSTALL HAND SHOWER

- Tread HAND SHOWER HOLDER (1) onto ADAPTER (3) flush against ESCUTHEON (4).
- Align HAND SHOWER HOLDER (1) and tighten SET SCREW (2) to secure HAND SHOWER HOLDER (1) to ADAPTER (3).

4a

- Thread HOSE (5) onto HAND SHOWER HOLDER (1).
- Thread the other end of HOSE (5) to the HAND SHOWER (6).
- Secure the HAND SHOWER **(6)** by placing in the HAND SHOWER HOLDER **(1)**.





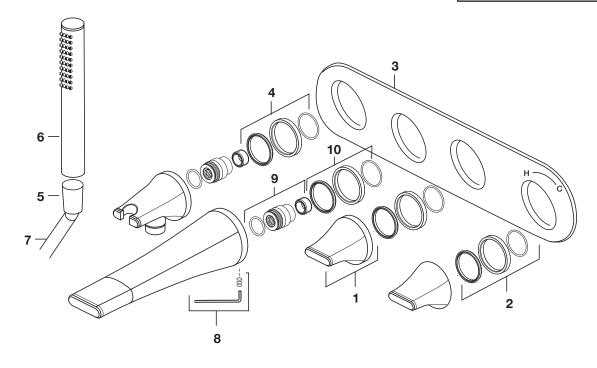
DXV Modulus[™] Wall-Mount Tub Filler

MODEL NUMBER

D35120981

Replace the "YYY" with appropriate finish code

POLISHED CHROME	100
BRUSHED NICKEL	144
PLATINUM NICKEL	150
MATTE BLACK	243



1	M970393-YYY0A	HANDLE KIT
2	M970394-YYY0A	HANDLE ESCUTCHEON
3	M970397-0070A	ESCUTCHEON PLATE
4	M970398-YYY0A	HAND SHOWER HOLDER ESCUTCHEON
5	M970399-YYY0A	HOSE CONNECTOR KIT
6	M970322-YYY0A	HAND SHOWER
7	H960440-XXX	HAND SHOWER HOSE
8	M964513-0070A	SPOUT SET SCREW KIT
9	H961263-191	SPOUT ADAPTER
10	M970363-YYY0A	SPOUT ESCUTCHEON KIT